Factory Frame / Pipe Frame Standard Units - Overview

Pipe Frame / Factory Frame Standard Units Workbenches

Standard Units Overview (P.891~P.906)

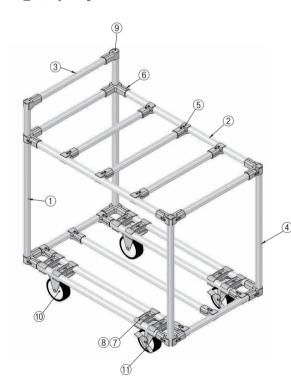
- With these pipe frame units, the part number and the number of the components are determined just by specifying the component types and each dimension.
- All the materials needed to construct a unit can be specified just a single Type Number.

Components List

[PFUB_					
Number	Part Number	Name Qty.		Listed Page	
1	PFS28-Color-(T-133)	Pipe Frame	2		
2	PFS28-Color-(D-103)	Pipe Frame	7	DO04	
3	PFS28-Color-(W-103)	Pipe Frame	8	P.891	
4	PFS28-Color-(H-133)	Pipe Frame	2		
(5)	PBLSN1	Metal Joint	14	P.894	
6	PBLSN2	Metal Joint	8	F.054	
7	JBS005	Caster Attachment Parts	8	D004	
8	JBS006	Caster Attachment Parts	8	P.904	
9	PJ503-W (White)	Inner Cap	4	P.897	
10	PHCHK100	Caster	2	P.903	
(1)	PHCHS100	Caster with Stopper	2	F.903	

[FFUB]					
Number	Part Number	Name	Qty.	Listed Page	
1	FFA28-(T-133)	Factory Frame	2		
2	FFA28-(D-110)	Factory Frame	7	P.880	
3	FFA28-(W-110)	Factory Frame	8		
4	FFA28-(H-133)	Factory Frame	2		
(5)	FFB1	Metal Joint	14	P.881	
6	FFB2	Metal Joint	8	1.881	
7	JBS005	Caster Attachment Parts	8	P.904	
8	JBS006	Caster Attachment Parts	8	P.904	
9	FFS103	Inner Cap	4	P.883	
10	PHCHK100	Caster	2	P.903	
11)	PHCHS100	Caster with Stopper	2		

Assembly Drawing



For Shelf Panels

This unit doesn't include top panels or shelf panels. Please order separately.

For Top Shelf Panels

Select the product among the lineup from P.935~P.940.

MMaterial	Part Number	Listed Page
Double-Sided Melamine Resin Glued Laminated Plywood	MPBHA10, MPBHA15, MPBHA20	P.935
Laminated Plywood	PBHA12, PBHA16, PBHA20	P.935
Single-Sided Rubber Glued Laminated Plywood (Standard)	NTBHA10, NTBHA14, NTBHA20	P937
Single-Sided Rubber Glued Laminated Plywood (Antistatic)	ATBHA10, ATBHA14, ATBHA20	F.337
Double-Sided Melamine Resin Glued Laminated Plywood with Soft Edge	MPBHAR10, MPBHAR15, MPBHAR20	
Single-Sided Rubber Glued Laminated Plywood with Soft Edge (Standard)	NTBHAR10, NTBHAR14, NTBHAR20	P939
Single-Sided Rubber Glued Laminated Plywood with Soft Edge (Antistatic)	ATBHAR10, ATBHAR14, ATBHAR20	r.339
Aluminum Glued Laminated Plywood with Soft Edge	ALBHAR10, ALBHAR15, ALBHAR20]

Ordering Example



For Shelf Panel mounting, use PJ706B (P.898) or FEB6 (P.881)

For Bottom Shelf Panels

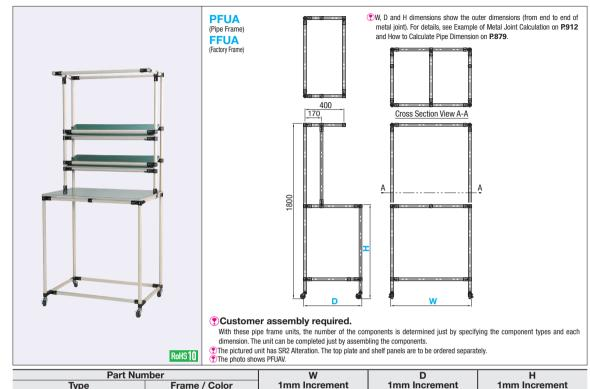
Select the product among the lineup from P.935~P.940.

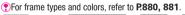
Material	Part Number	Listed Page
Double-Sided Melamine Resin Glued Laminated Plywood	MPBH10, MPBH15, MPBH20	P.935
Laminated Plywood	PBH12, PBH16, PBH20	F.333
Single-Sided Rubber Glued Laminated Plywood (Standard)	NTBH10, NTBH14, NTBH20	P.937
Single-Sided Rubber Glued Laminated Plywood (Antistatic)	ATBH10, ATBH14, ATBH20	P.937
Double-Sided Melamine Resin Glued Laminated Plywood with Soft Edge	MPBHR10, MPBHR15, MPBHR20	
Single-Sided Rubber Glued Laminated Plywood with Soft Edge (Standard)	NTBHR10, NTBHR14, NTBHR20	P939
Single-Sided Rubber Glued Laminated Plywood with Soft Edge (Antistatic)	ATBHR10, ATBHR14, ATBHR20	F.333
Aluminum Glued Laminated Plywood with Soft Edge	ALBHR10, ALBHR15, ALBHR20	

Ordering Example



For Shelf Panel mounting, use PJ706B (P.898) or FEB6 (P.881)







Part Number			Unit Price 1 ~ 20 pc(s).		
Type	Frame / Color	W		D	
туре	Type Frame / Color	ĺ	400~600	601~800	801~1000
<u>'</u>	W (White) V (Ivory) S (Dark Gray)	400~600			
PFUA		601~800			
(Pipe Frame)		801~1000			
		1001~1200			
FFUA (Factory Frame)		601~800			
		801~1000			
		1001~1200			

